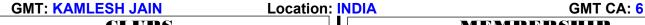
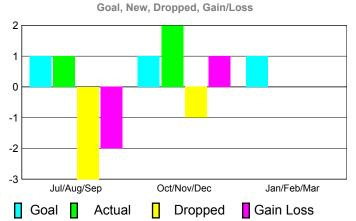
2010-2011 GMT Reports for District (or Undistricted) District 323 B



		Club		Clubs				
		201		2009-2010				
Month	New Club <u>Goal</u>	Actual New <u>Clubs</u>	Actual Dropped <u>Clubs</u>	Gain/ Loss of <u>Clubs</u>	Gain/ Loss of <u>Clubs</u>			
Jul/Aug/Sep	1	1	-3	-2	6			
Oct/Nov/Dec	1	2	-1	1	1			
Jan/Feb/Mar	1	0	0	0	1			
Totals	3	3	-4	-1	8			

Club Results 2010-2011



Comparison of Club Gain/Loss Current Year Compared to the Previous Year Jul/Aug/Sep Oct/Nov/Dec Jan/Feb/Mar Current Year Previous Year

YTD Status Quo Clubs 2010-2011

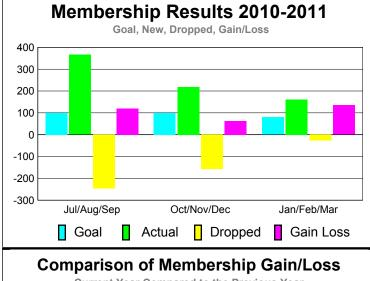
Status Quo Clubs Compared to Status Quo Members

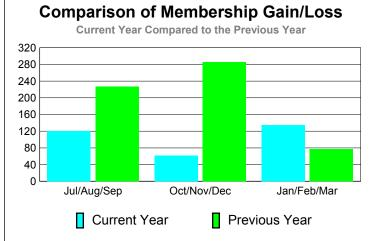
6
4
2
0
-2
-4
-6

Jul/Aug/Sep Oct/Nov/Dec Jan/Feb/Mar

Status Quo Clubs Total Status Quo Members

<u> </u>								
	<u>N</u>	Member	<u>Membership</u>					
		201	2009-2010					
					<u>-</u>			
	Net	Actual	Actual	Gain/	Gain/			
	Memb	New	Dropped	Loss of	Loss of			
Month	<u>Goal</u>	<u>Memb</u>	<u>Memb</u>	<u>Memb</u>	<u>Memb</u>			
Jul/Aug/Sep	100	366	-246	120	227			
Oct/Nov/Dec	100	219	-157	62	286			
Jan/Feb/Mar	80	161	-26	135	77			
Totals	280	746	-429	317	590			





Gender Comparison 2010-2011

